



PT Telkom Indonesia (Persero) Tbk
October 2018



Disclaimer



This document may contain forward-looking statements within the meaning of safe-harbor. Actual results could differ materially from projections, estimations or expectations. These may involve risks and uncertainties, and may cause actual results and development to differ substantially from those expressed or implied in the statements. The company does not guarantee that any action, which may have been taken in reliance of this document will bring specific results as expected.



TELKOM in Brief

9M18 Financial & Operational Results

Company Guidance 2018





Board of Directors



Telkom Group



CEO TELKOM GROUP ALEX J. SINAGA



Director HARRY M. ZEN



Director HERDY R. **HARMAN**



Director ABDUS SOMAD **ARIEF**



Director DIAN **RACHMAWAN**



Director SITI **CHOIRIANA**



Director ZULHELFI **ABIDIN**



Director **DAVID BANGUN**



CEO Telkomsel RIRIEK ADRIANSYAH



Director **HERI SUPRIADI**



Director **EDWARD YING** SIEW HENG



Director ALISTAIR D **JOHNSTON**



Director **SUKARDI SILALAHI**



Director **MONTGOMERY HONG**



Director **BOB APRIAWAN**



Director **IRFAN TACHRIR**



Share Ownership



Government 52.1%

Public **47.9**%

Total Shares

99,062,216,600 shares

Market Capitalization

Rp359.6 Tn (USD23.8 Bn)*

Telkom's AGMS for the fiscal year of 2017 decided to withdraw the remaining 1,737,779,800 treasury shares by reduction of the Company's issued and paid up capital.

On July 2, 2018, the Company's amended Articles of Association has obtained the approval from the Ministry of Law and Human Rights of the Republic of Indonesia.

Telkom Indonesia is listed at Indonesia Stock Exchange (*Bloomberg: TLKM IJ*) and New York Stock Exchange (*TLK US*)







TELKOM in Brief

9M18 Financial & Operational Results

Company Guidance 2018





9M18 Performance Highlights



Telkom Indonesia recorded **Rp99.2 trillion of Revenue, grew by 2.3% YoY** and **8.8% QoQ** in the third quarter 2018, in the middle of tight competition in telco industry.

Telkomsel bounced back in 3rd Quarter by recording **10.1% QoQ growth in revenue**, supported by its Digital business which grew by **19.8% YoY** and **16.2% QoQ**

Telkomsel remained focus on growing its digital business and providing excellent customer experience, installing **22,578 new BTSs** during 9M18, all of which were 4G BTS.

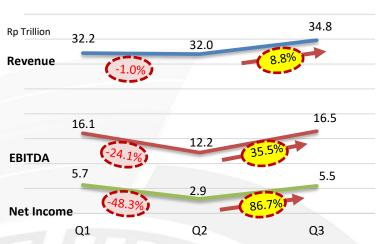
IndiHome reached 4.7 million customers, grew by 101.2% YoY

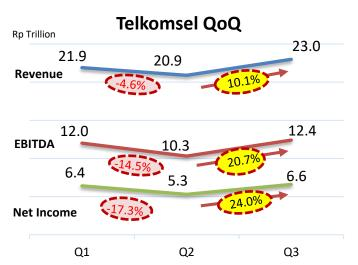
Rebound in 3rd Quarter



We successfully **bounced back** and recorded **strong growth** in 3Q18 Telkomsel recorded a strong performances in 3Q18 by delivering **triple-double-digit growth** in Revenue, EBITDA & Net Income

Telkom Group Consolidated QoQ



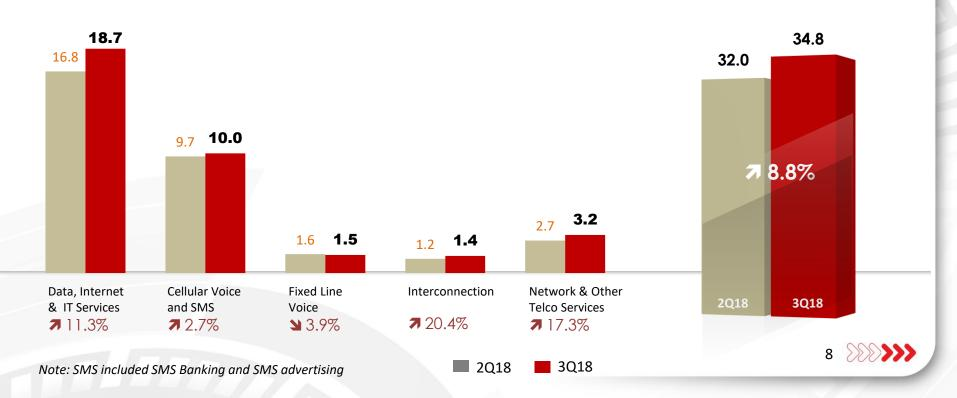




Data, Internet & IT Services as the Growth Driver

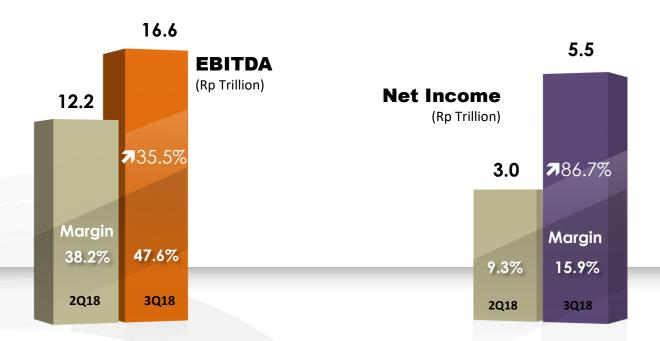


Revenue QoQ (Rp Trillion)



EBITDA and Net Income QoQ Bounced Back

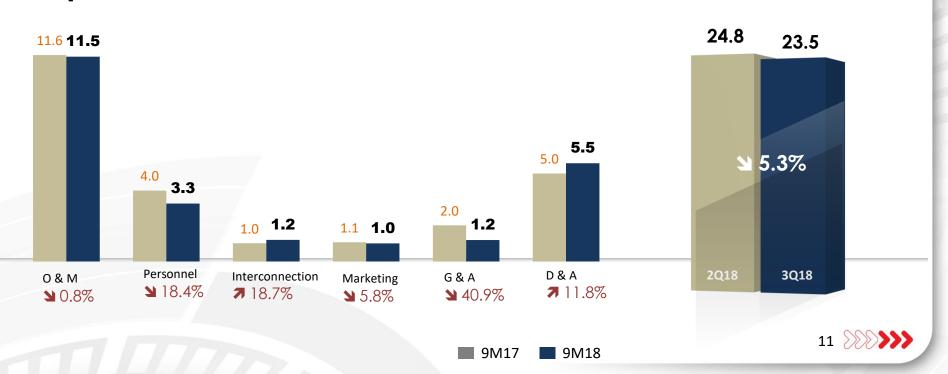




Manageable Expenses



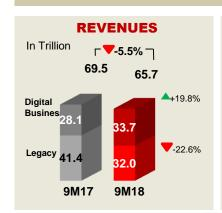
Expenses QoQ (Rp Trillion)



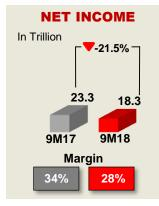
Telkomsel Performance

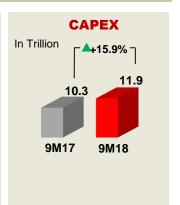


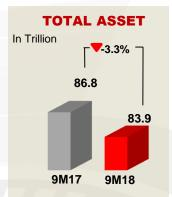
YEAR ON YEAR

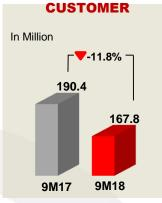


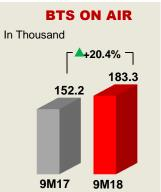










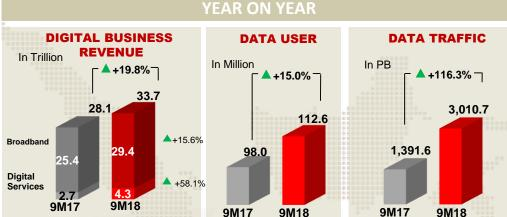


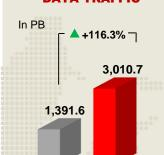


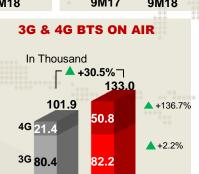
Telkomsel Performance











9M18

9M17













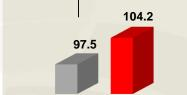












9M17

3G/4G CAPABLE DEVICE

▲ +6.9% ¬

9M18

In Million

Excellent Operational Results



Telkomsel Operational



- Mobile data users: 112.6 Mn (+15.0% YoY). 49.5Mn has enjoyed 4G
- Mobile data payload jumped 116.3% YoY to 3,011 PB
- Added 22,578 new BTSs (all were 4G). Total BTS 183.3K (133.0K 3G/4G)
- Telkomsel started to raise data price nationwide by 4% - 11% in early July.

TELKOM Operational



- Consumer segment revenue grew 23.1% to Rp10.0 Tn.
 IndiHome revenue grew 57.7% YoY to Rp9.0 Tn
- Improved IndiHome profitability with higher economic of scale, improvement in sales and technician productivity, product diversification, and better network quality & IT system
- 1.7 Mn new IndiHome subscribers during 9M18.
 Total subscribers reached 4.7 M, grew 101.2% YoY.

Enterprise Business



Growth in

Enterprise 18.9%

Segment Revenue

Growing trend of business process **digitalization** of Indonesian corporates

Telkom is in the **leading position to serve** the needs
as we have end to end facilities



TELKOM

Enterprise Business

Revenues

Rp18.8 Trillion



Wholesale & International Business

Indonesia the world in your hand

Domestic and international traffic carrier, wholesale connectivity, towers, satellite, as well as telecommunication and infrastructure managed services

SEA-ME-WE-5

Dumai, Indonesia -Marseille, France

20,000 km from

Rp7.0 Trillion Revenues (Rp)

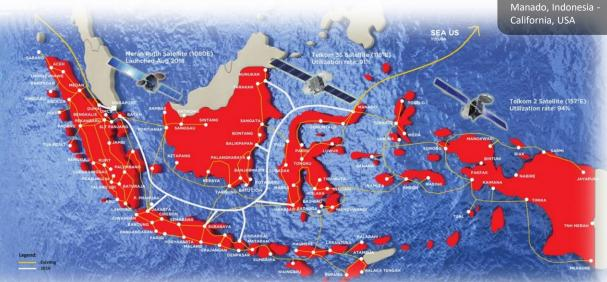
732.6%

SEA-US



Merah Putih Satellite

August 7, successfully launched satellite Merah Putih



Indonesia Global Gateway

Connect SEA-ME-WE 5, SEA-US and our domestic network has reached 99% progress and is expected to commence operation in 4Q18



Risk Management



Limited Forex Risk Exposure

- **Debts** mostly denominated in Rupiah with less than 4% is denominated in foreign currency.
- Capex around 85% of procurement contracts are denominated in Rupiah.
- Recorded Rp76 billion of Forex Gain amidst strengthening USD

Debt Re-profiling

- Issued **Medium Term Notes** of Rp1.5 trillion, in an effort to have higher portion of fixed interest rate debt.
- MTN fixed interest/sharing rates 7.25% (1 Year), 8.0% (2 Year) and 8.35% (3 Year) respectively.
- To anticipate the potential risk of increasing trend in interest rate





TELKOM in Brief

9M18 Financial & Operational Results

Company Guidance 2018





2018 Guidance



Revenue Growth

We expect Telkomsel to grow inline or slightly above cellular industry.

Overall Telkom Group is expected to grow around mid to high single digit

EBITDA & Net Income Margins

Expected to decline in line with revenue shift towards digital business and continued infrastructure development

CAPEX

Around 25% of revenue with more capex for fixed broadband business

MAIN PROGRAM

Delivering Best Customer Experience

Delighting Customer Journey by Delivering Superior Digital Experience

Expanding Digital Business

Defend and Expand
Digital Connectivity and
Boosting Digital Services
and Solutions

Intensifying Smart Inorganic

Optimizing Smart Inorganic to Strengthen Digital Capabilities and Enhance Enterprise Value



Thank You





PT Telkom Indonesia (Persero) Tbk October, 2018

